

Market Cues

Indian markets are likely to open positive tracking global indices and SGX Nifty.

The US stocks showed a strong move to the upside during trading on yesterday, adding to the modest gains posted in the previous session. The upward move on the day lifted the major averages to new record closing highs. The Dow and the Nasdaq rallied upwards by 0.9 per cent each to 29,551 and 9,726, respectively.

UK stocks eked out modest gains on Wednesday amid hopes the corona virus outbreak in China may be starting to plateau. The benchmark FTSE100 rose by 0.6 per cent to 7,493.

On domestic front, Indian shares rose on yesterday in tandem with their global peers amid hopes the corona virus outbreak in China may be starting to plateau. The benchmark BSE Sensex surged by 0.9 percent to 41,556.

News Analysis

Dec IIP shrinks by 0.3% and January retail inflation reaches 56-month high of
7.59%

Detailed analysis on Pg2

Investor's Ready Reckoner

Key Domestic & Global Indicators

Stock Watch: Latest investment recommendations on 150+ stocks

Refer Pg5 onwards

Top Picks

Company	Sector	Rating	CMP (₹)	Target (₹)	Upside (%)
Hawkins Cooker	Others	Buy	4,988	5,500	10.3
Larsen & Toubro	Others	Buy	1,297	1,689	30.2
KEI Industries	Miscellaneous	Buy	529	658	24.3
Ultratech Cement	Financials	Виу	4,451	5,373	20.7

More Top Picks on Pg4

Domestic Indices	Chg (%)	(Pts)	(Close)
BSE Sensex	0.9	350	41,566
Nifty	0.8	93	12,201
Mid Cap	-0.3	-47	15,789
Small Cap	-0.1	-19	14,731
Bankex	0.8	272	36,094
	<u>"</u>		

Global Indices	Chg (%)	(Pts)	(Close)
Dow Jones	0.9	275	29,551
Nasdaq	0.9	86	9,726
FTSE	0.6	47	7,493
Nikkei	-0.6	-142	23,686
Hang Seng	1.3	343	27,584
Shanghai Com	0.4	11	2,902

Advances / Declines	BSE	NSE
Advances	977	726
Declines	1,535	1,069
Unchanged	182	358

Volumes (₹ Cr)	
BSE	2,678
NSE	35,928

Net Inflows (₹ Cr)	Net	Mtd	Ytd
FII	(4,376)	(4,376)	7,344
*MFs	1,851	1,627	(1,236)

Top Gainers	Price (₹)	Chg (%)
BALRAMCHIN	174	9.0
GSKCONS	9691	5.1
CASTROLIND	154	5.3
MMTC	22	11.5
JCHAC	2788	5.9

Top Losers	Price (₹)	Chg (%)
HEG	1027	-12.6
SUZLON	2	-9.9
SPARC	173	-9.7
J&KBANK	20	-7.6
IDEA	5	-7.4
As on Feb 12, 2020		



News Analysis

Dec IIP shrinks by 0.3% and January retail inflation reaches 56month high of 7.59%

The factory output has again contracted by 0.3 per cent in December. The retail inflation rate rose to a 68-month high of 7.59 per cent in January, even as the rate of price rise in food items declined. However, the food inflation rate remained elevated at 13.63 per cent. The consumer price index (CPI)-based inflation rate stood at 7.35 per cent; food inflation was at 14.19 per cent in December.

The index of industrial production (IIP) fell from a growth rate of 1.8 per cent, as the manufacturing sector slipped into negative territory again. Electricity generation continued to decline at a reduced rate in December. It shrank 0.1 per cent in December from 5 per cent in November. Manufacturing declined 1.2 per cent in December from a growth rate of 2.7 per cent in the previous month.

It was only mining which redeemed IIP numbers, rising by 5.4 per cent, against 1.7 per cent in November. Before November, IIP had contracted three months on the trot.

Capital goods continued to decline at an accelerated rate in December. Production of these items fell 18 per cent in the month, from a contraction of 8.6 per cent in the previous month. This will impact industrial production in the coming months.

Economic and Political News

- Capital infusion of Rs 2,500 cr in 3 general insurance cos gets Cabinet nod
- Andhra govt plans 10,000 mw solar power project to meet energy needs
- Govt eases FPIs registration process, notifies common application form

Corporate News

- BHEL signs pact with Russian firm to undertake joint defence projects
- CCI rejects complaint of unfair biz practices against Jio, other telcos
- DHFL's former directors move NCLT seeking participation in CoC meetings
- YES Bank to delay Dec-quarter results amid talks to raise capital











Top Picks

Company	Market Cap (₹ Cr)	CMP (₹)	Target (₹)	Upside (%)	Rationale
Safari Industries	1,488	666	1,000	50.2	Third largest brand play in luggage segment Increased product offerings and improving distribution network is leading to strong growth in business. Likely to post robust growth for next 3-4 years
KEI Industries	4,737	529	658	24.3	High order book execution in EPC segment, rising B2C sales and higher exports to boost the revenues and profitability
Hawkins Cooker	2,639	4,988	5,500	10.3	We forecast HCL to report healthy top-line CAGR of ~14% to `976cr over FY19-22E on the back of government initiatives, new product launches, strong brand name and wide distribution network. On the bottom-line front, we estimate ~23% CAGR to `100cr due to strong revenue and operating margin improvement
RBL Bank	16,898	332	410	23.3	We believe advance to grow at a healthy CAGR of 35% over FY18-20E. Below peers level ROA (1.2% FY18) to expand led by margin expansion and lower credit cost.
Larsen & Toubro	1,82,044	1,297	1,689	30.2	The company has a strong order backlog of ~₹ 3lakh cr. and a very strong pipeline of ₹9 lakh cr. for FY2020. We are positive on the prospects of the Company given the Government's thrust on Infrastructure with over 100lakh cr. of investments lined up over the next 5 years. Reduction in tax rate for domestic companies to 22% from 30% will improve profitability for the company.
Ultratech Cement	1,28,464	4,451	5,373	20.7	Post merger of Century textile's cement division of 13.4mn TPA from H2FY20 company will have ~110mn TPA of capacity with a dominant position in West and central India. We are positive on the long term prospects of the Company given ramp up from acquired capacities and pricing discipline in the industry. Reduction in tax rate for domestic companies to 22% from 30% will improve profitability for the company.
Amber Enterprise	5,064	1,610	1,830	13.6	Market leader in the room air conditioner (RAC) outsourced manufacturing space in. It is a one-stop solutions provider for the major brands in the RAC industry and currently serves eight out of the 10 top RAC brands in India
Shriram Transport Finance	27,657	1,219	1,410	15.7	SHTF is in the sweet spot with benefits from stronger CV volumes, NIMs unaffected by rising bond yields on the back of stronger pricing power and an enhancing ROE by 750bps over FY18-20E, supported by decline in credit cost.
GMM Pfaudler	4,745	3,246	3,437	5.9	Post the GMM Pfaudler (CMP INR 2542.5) Q3FY20 numbers we are introducing our FY22 EPS estimate of INR 114.5. We raise our target price to INR 2864 (25xFY22E EPS estimate)









Fundamental Call

Company	Market Cap (₹ Cr)	CMP (₹)	Target (₹)	Upside (%)	Rationale
CCL Products	3,308	249	360	44.8	CCL is likely to maintain the strong growth trajectory over FY18-20 backed by capacity expansion and new geographical foray
LT Finance Holding	25,552	127	150	17.7	L&T Fin's new management is on track to achieve ROE of 18% by 2020 and recent capital infusion of `3000cr would support advance growth.
Aditya Birla Capital	21,560	93	118	26.6	We expect financialisation of savings and increasing penetration in Insurance & Mutual fund would ensure steady growth.
Inox Wind	826	37	NA	NA	We expect Inox Wind to report exponential growth in top-line and bottom-line over FY19-20E. The growth would be led by changing renewable energy industry dynamics in favor of wind energy segment viz. changes in auction regime from Feed-In-Tariff (FIT) to reverse auction regime and Government's guidance for 10GW auction in FY19 and FY20 each.
Jindal Steel & Power Limited	20,094	197	NA	NA	We expect JSPL's top line to grow at 27% CAGR over FY19-FY20 on the back of strong steel demand and capacity addition. On the bottom line front, we expect JSPL to turn in to profit by FY19 on back of strong operating margin improvement.
ICICI Bank	3,55,445	549	590	7.4	Well capitalized with CAR of 18.1% which gives sufficient room to grow asset base. Faster resolution of NPA would reduce provision cost, which would help to report better ROE.



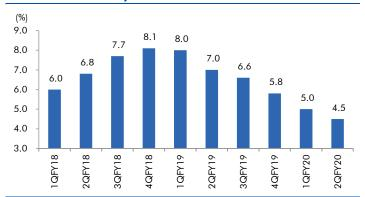






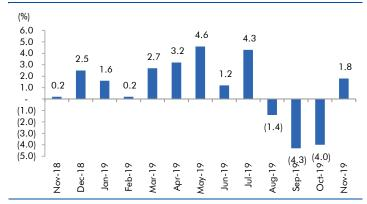
Macro watch

Exhibit 1: Quarterly GDP trends



Source: CSO, Angel Research

Exhibit 2: IIP trends



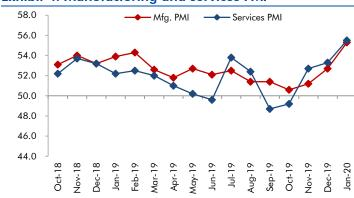
Source: MOSPI, Angel Research

Exhibit 3: Monthly CPI inflation trends



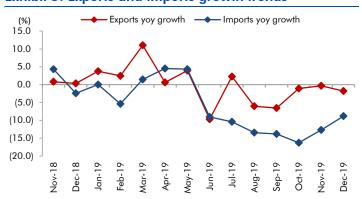
Source: MOSPI, Angel Research

Exhibit 4: Manufacturing and services PMI



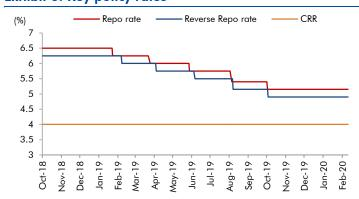
Source: Market, Angel Research; Note: Level above 50 indicates expansion

Exhibit 5: Exports and imports growth trends



Source: Bloomberg, Angel Research As of 11 February, 2020

Exhibit 6: Key policy rates

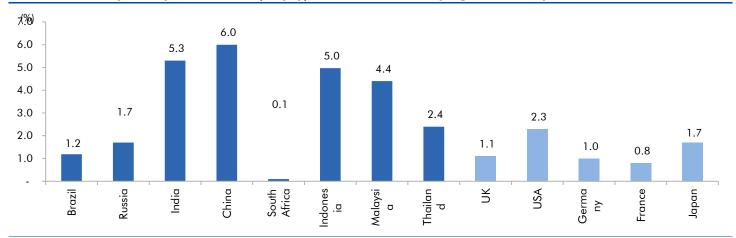


Source: RBI, Angel Research



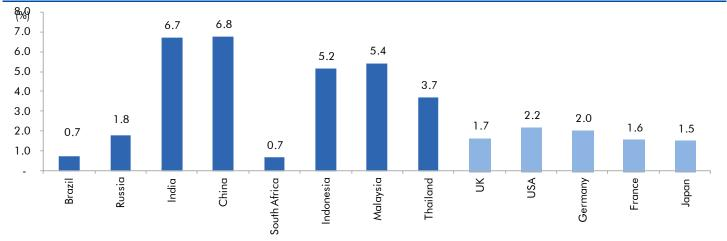
Global watch

Exhibit 1: Latest quarterly GDP Growth (%, yoy) across select developing and developed countries



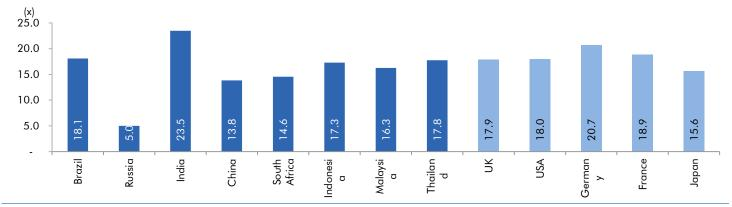
Source: Bloomberg, Angel Research

Exhibit 2: 2017 GDP Growth projection by IMF (%, yoy) across select developing and developed countries



Source: IMF, Angel Research

Exhibit 3: One year forward P-E ratio across select developing and developed countries



Source: IMF, Angel Research As of 11 February, 2020

Exhibit 4: Relative performance of indices across globe

				Returns (9	%)
Country	Name of index	Closing price	1M	3M	1YR
Brazil	Bovespa	113770	-1.5	5.0	20.5
Russia	Micex	3088	0.4	4.3	21.0
India	Nifty	12098	-1.3	1.6	11.1
China	Shanghai Composite	2876	-7.0	-1.2	8.4
South Africa	Top 40	51396	0.8	1.7	9.3
Mexico	Mexbol	44399	-0.8	1.8	3.3
Indonesia	LQ45	977	-4.0	-0.1	-4.3
Malaysia	KLCI	1545	-3.0	-2.2	-8.6
Thailand	SET 50	1031	-2.6	-6.3	-5.6
USA	Dow Jones	29380	1.9	6.1	17.3
UK	FTSE	7505	-1.1	2.4	5.3
Japan	Nikkei	23828	-0.1	2.1	14.2
Germany	DAX	13575	0.7	2.9	23.2
France	CAC	6038	0.0	2.4	20.4

Source: Bloomberg, Angel Research As of 11 February, 2020

Exhibit 7: Historical Angel Top Picks/Fundamental Calls

Current Status	Target/Revised Price	Reco Price	Stocks	Top Picks/Fundamental	Date Added
Open	5,373	4,481	Ultratech Cement	Top Picks	30-10-2019
Open	1,689	1,365	Larsen Toubro	Top Picks	29-10-2019
Open	4,732	4,332	Hawkins Cooker	Top Picks	28-01-2020
Open	4,353	3,591	Hawkins Cooker	Top Picks	13-01-2020
Hold		55	Inox Wind	Fundamental	06-06-2019
Open	127	107	Inox Wind	Top Picks	10-08-2018
Closed(08/11/2019)		6075	TTK Prestige	Top Picks	08-11-2019
Open	8,200	7,206	TTK Prestige	Top Picks	30-11-2018
Open	7,500	6,206	TTK Prestige	Top Picks	09-08-2018
Closed(07/10/2019)		460	Aurobindo Pharma	Fundamental	07-10-2019
Hold		610	Aurobindo Pharma	Fundamental	26-09-2019
Open	870	759	Aurobindo Pharma	Top Picks	07-09-2019
Open	780	603	Aurobindo Pharma	Top Picks	06-07-2018
Open	410	312	RBL Bank	Top Picks	31-10-2019
Open	650	500	RBL Bank	Top Picks	22-07-2019
Open	775	649	RBL Bank	Top Picks	04-04-2019
Open	690	626	RBL Bank	Top Picks	30-08-2018
Open	670	565	RBL Bank	Top Picks	06-07-2018
Closed(02/12/2019)		64	Yes Bank	Fundamental	02-12-2019
Hold		98	Yes Bank	Fundamental	18-07-2019
Hold		168	Yes Bank	Fundamental	30-04-2019
Open	280	214	Yes Bank	Top Picks	25-01-2019
Open	435	370	Yes Bank	Top Picks	27-07-2019
Open	418	348	Yes Bank	Top Picks	06-07-2018
Hold		94	Jindal Steel & Power	Fundamental	05-10-2019
Open	250	152	Jindal Steel & Power	Top Picks	24-05-2019
Open	249	135	Jindal Steel & Power	Top Picks	07-02-2019
Open	320	175	Jindal Steel & Power	Top Picks	15-11-2018
Open	350	222	Jindal Steel & Power	Top Picks	30-06-2018
Open	1410	1,047	Shriram Transport Finance Com	Top Picks	05-02-2020
Hold	1410	1,090	Shriram Transport Finance Com	Fundamental	22-01-2020
Open	1410	1,156	Shriram Transport Finance Com	Top Picks	30-10-2019
Open	1385	1,000	Shriram Transport Finance Com	Top Picks	07-08-2019
Open	1470	1,106	Shriram Transport Finance Com	Top Picks	25-05-2019
Open	1,764	1,466	Shriram Transport Finance Com	Top Picks	20-06-2018



Exhibit 8: Historical Angel Top Picks/Fundamental Calls

Current Status	Target/Revised Price	Reco Price	Stocks	Top Picks/Fundamental	Date Added
Closed(06/02/2020)		1,856	Bata India	Fundamental	06-06-2020
Hold	1,865	1,538	Bata India	Fundamental	03-09-2019
Open	1,525	1,310	Bata India	Top Picks	03-08-2019
Open	1,479	1,189	Bata India	Top Picks	13-02-2019
Open	1,243	1,008	Bata India	Top Picks	03-11-2018
Open	1,007	918	Bata India	Top Picks	30-07-2018
Open	955	842	Bata India	Top Picks	23-07-2018
Open	948	862	Bata India	Top Picks	01-07-2018
Open	896	779	Bata India	Top Picks	18-06-2018
Open	1,830	1,540	Amber Enterprises	Top Picks	31-01-2020
Hold		1,209	Amber Enterprises	Fundamental	09-01-2020
Open	1100	901	Amber Enterprises	Top Picks	25-09-2019
Open	910	637	Amber Enterprises	Top Picks	16-02-2019
Open	1135	939	Amber Enterprises	Top Picks	08-08-2018
Open	1,230	1,026	Amber Enterprises	Top Picks	14-06-2018
Closed(07/11/2019)		580	M&M	Top Picks	07-11-2019
Open	724	550	M&M	Top Picks	09-08-2019
Open	850	626	M&M	Top Picks	15-02-2019
Open	1050	918	M&M	Top Picks	07-06-2018
Open	990	860	M&M	Top Picks	04-05-2018
Closed(22/01/2020)		1244	HDFC Bank	Fundamental	22-01-2020
Hold	1390	1278	HDFC Bank	Fundamental	20-01-2020
Open	1390	1241	HDFC Bank	Top Picks	23-10-2019
Open	2620	2264	HDFC Bank	Top Picks	23-07-2019
Open	2500	2145	HDFC Bank	Top Picks	22-01-2019
Open	2350	2158	HDFC Bank	Top Picks	24-07-2018
Open	2315	1944	HDFC Bank	Top Picks	02-05-2018
Closed(17/08/2018)	1016	573	Matrimony.com Ltd	Top Picks	04-05-2018
Open	984	781	Matrimony.com Ltd	Top Picks	20-04-2018
Closed(31/01/2020)		138	Parag Milk Foods Limited	Top Picks	31-01-2020
Open	200	149	Parag Milk Foods Limited	Top Picks	25-10-2019
Open	306	190	Parag Milk Foods Limited	Top Picks	07-08-2019
Open	359	211	Parag Milk Foods Limited	Top Picks	12-02-2019
Open	330	256	Parag Milk Foods Limited	Top Picks	06-11-2018
Open	410	310	Parag Milk Foods Limited	Top Picks	15-05-2018

Exhibit 9: Historical Angel Top Picks/Fundamental Calls

Current Status	Target/Revised Price	Reco Price	Stocks	Top Picks/Fundamental	Date Added
Open	333	249	Parag Milk Foods Limited	Top Picks	16-04-2018
Open	3,437	2,925	GMM Pfaudler Limited	Top Picks	07-02-2020
Hold		2,979	GMM Pfaudler Limited	Fundamental	04-02-2020
Open	2,864	2,528	GMM Pfaudler Limited	Top Picks	29-01-2020
Hold		1,986	GMM Pfaudler Limited	Fundamental	15-01-2020
Open	2059	1688	GMM Pfaudler Limited	Top Picks	19-11-2019
Open	1740	1520	GMM Pfaudler Limited	Top Picks	23-09-2019
Open	1570	1470	GMM Pfaudler Limited	Top Picks	11-06-2019
Open	1400	1265	GMM Pfaudler Limited	Top Picks	13-03-2019
Open	1,287	1,170	GMM Pfaudler Limited	Top Picks	27-08-2018
Open	1,200	1,024	GMM Pfaudler Limited	Top Picks	18-08-2018
Open	1,100	984	GMM Pfaudler Limited	Top Picks	07-08-2018
Open	1,020	932	GMM Pfaudler Limited	Fundamental	29-06-2018
Open	900	818	GMM Pfaudler Limited	Fundamental	14-05-2018
Open	861	712	GMM Pfaudler Limited	Fundamental	06-04-2018
Closed(06/12/2019)		75	Ashok Leyland	Fundamental	06-12-2019
Hold		70	Ashok Leyland	Fundamental	06-06-2019
Open	156	128	Ashok Leyland	Top Picks	17-08-2018
Closed (26/04/2018)	163	139	Ashok Leyland Ltd	Fundamental	07-03-2018
Closed(16/12/2019)		160	Greenply Industries	Fundamental	16-12-2019
Open	364	256	Greenply Industries	Fundamental	31-05-2018
Open	395	340	Greenply Industries	Fundamental	03-03-2018
Open	807	623	Safari Industries	Top Picks	43816
Open	1,071	974	Safari Industries	Top Picks	27-08-2018
Open	1,000	868	Safari Industries	Top Picks	14-08-2018
Open	870	788	Safari Industries	Top Picks	07-08-2018
Open	800	693	Safari Industries	Top Picks	16-07-2018
Open	750	651	Safari Industries	Top Picks	16-04-2018
Open	650	532	Safari Industries	Top Picks	21-02-2018
Closed (31/05/2018)		348	HSIL Ltd	Top Picks	31-05-2018
Open	510	433	HSIL Ltd	Top Picks	16-02-2018
Closed(04/11/2019)		2500	Elantas Beck India Ltd.	Fundamental	04-11-2019
Open	2500	2155	Elantas Beck India Ltd.	Fundamental	07-02-2018

Exhibit 10: Historical Angel Top Picks/Fundamental Calls

Date Added	Top Picks/Fundamental	Stocks	Reco Price	Target/Revised Price	Current Status
27-01-2020	Top Picks	ICICI Bank	536	590	Hold
09-12-2019	Top Picks	ICICI Bank	526	590	Open
29-10-2019	Top Picks	ICICI Bank	437	532	Open
25-05-2019	Top Picks	ICICI Bank	431	490	Open
15-02-2019	Top Picks	ICICI Bank	343	460	Open
30-07-2018	Top Picks	ICICI Bank	307	411	Open
01-02-2018	Top Picks	ICICI Bank	352	416	Open
06-09-2019	Fundamental	Aditya Birla Capital	93	118	Open
09-08-2019	Top Picks	Aditya Birla Capital	89	118	Open
04-06-2019	Top Picks	Aditya Birla Capital	102	130	Open
01-02-2018	Top Picks	Aditya Birla Capital	167	218	Open
04-01-2018	Fundamental	CCL Products	278	360	Open
03-01-2018	Fundamental	Nilkamal Ltd	1,449		Closed (29/01/2020)
03-01-2018	Fundamental	Nilkamal Ltd	1880	2178	Open
01-01-2018	Fundamental	Capital First Ltd	693	850	Closed (15/01/2018)
30-12-2017	Fundamental	Shreyans Industries Ltd	205	247	Closed
09-05-2018	Fundamental	Prism Cement Ltd		160	Closed (09/05/2018)
21-12-2017	Fundamental	Prism Cement Ltd	118	131	
18-12-2017	Fundamental	Menon Bearings Limited	92	114	Closed (17/01/2018)
14-12-2017	Top Picks	Ruchira Papers Ltd.	188	244	Closed (09/02/2018)
17-05-2018	Top Picks	Century Plyboards India	280		Closed(17/05/2018)
28-11-2017	Top Picks	Century Plyboards India	317	400	Open
19-12-2017	Top Picks	LT Foods	85		Closed(18/06/2018)
06-11-2017	Top Picks	LT Foods	74	96	
16-10-2017	Fundamental	Endurance Technologies Ltd	1111	1277	Closed (01/12/2017)
30/01/2020	Fundamental	GIC Housing	154		Closed (30/01/2020)
06-06-2019	Fundamental	GIC Housing	252		Hold
11-09-2017	Top Picks	GIC Housing	533	655	Open
28-01-2020	Fundamental	Music Broadcast Limited	29		Closed (28/01/2020)
06-06-2019	Fundamental	Music Broadcast Limited	58		Hold
10-10-2017	Top Picks	Music Broadcast Limited	404	475	Open
20-07-2017	Top Picks	Music Broadcast Limited	368	434	Open
	Fundamental	L&T Finance Holding			Hold
03-05-2018	Fundamental	L&T Finance Holding	171	210	Open
07-07-2017	Fundamental	L&T Finance Holdings Ltd	149	179	Closed (28/8/2017)

Exhibit 11: Historical Angel Top Picks/Fundamental Calls

Current Status	Target/Revised Price	Reco Price	Stocks	Top Picks/Fundamental	Date Added
Closed (1/3/2018)	564	478	Syngene International	Fundamental	06-07-2017
Closed(28/01/2020)		7,065	Maruti	Top Picks	28-01-2020
Open	7,783	5558	Maruti	Top Picks	30-07-2019
Open	8,552	6705	Maruti	Top Picks	29-10-2018
Open	10820	9315	Maruti	Top Picks	27-07-2017
Closed (12/03/2018)	100	127	Karur Vysya Bank	Top Picks	05-06-2017
Open	658	517	KEI Industries	Top Picks	21-01-2020
Hold		542	KEI Industries	Fundamental	13-11-2019
Open	556	464	KEI Industries	Top Picks	07-08-2019
Open	486	349	KEI Industries	Top Picks	12-02-2019
Open	589	481	KEI Industries	Top Picks	23-05-2018
Open	508	433	KEI Industries	Top Picks	21-05-2018
Open	486	400	KEI Industries	Top Picks	25-01-2018
Open	207	167	KEI Industries	Top Picks	04-01-2017
Closed (31/05/2018)		1978	Alkem Lab	Top Picks	31-05-2018
Open	2441	1700	Alkem Lab	Top Picks	01-12-2016
Closed (18/02/2018)	534	267	Asian Granito	Top Picks	17-10-2016
Closed (17/05/2018)		460	TV Today Network	Top Picks	17-05-2018
Open	603	297	TV Today Network	Top Picks	04-08-2016
Closed(30/01/2019)		162	DHFL	Fundamental	30-01-2019
Open	720	189	DHFL	Top Picks	05-04-2016
Closed(25/06/2018)		207	Navkar Corporation	Top Picks	25-06-2018
Open	265	207	Navkar Corporation	Top Picks	05-01-2016
Closed(09/12/2019)		813	Blue Star	Top Picks	09-12-2019
Open	867	357	Blue Star	Top Picks	08-12-2015
Closed(28/01/2020)		229	Siyaram Silk Mills	Fundamental	29-01-2020
Hold		337	Siyaram Silk Mills	Fundamental	06-06-2019
Open	851	186	Siyaram Silk Mills	Top Picks	30-10-2015



Research Team Tel: 022 - 39357800 E-mail: research@angelbroking.com Website: <u>www.angelbroking.com</u>

DISCLAIMER:

Angel Broking Limited (hereinafter referred to as "Angel") is a registered Member of National Stock Exchange of India Limited, Bombay Stock Exchange Limited, Metropolitan Stock Exchange Limited, Multi Commodity Exchange of India Ltd and National Commodity & Derivatives Exchange Ltd It is also registered as a Depository Participant with CDSL and Portfolio Manager and Investment Adviser with SEBI. It also has registration with AMFI as a Mutual Fund Distributor. Angel Broking Limited is a registered entity with SEBI for Research Analyst in terms of SEBI (Research Analyst) Regulations, 2014 vide registration number INH000000164. Angel or its associates has not been debarred/ suspended by SEBI or any other regulatory authority for accessing /dealing in securities Market. Angel or its associates/analyst has not received any compensation / managed or co-managed public offering of securities of the company covered by Analyst during the past twelve months.

This document is solely for the personal information of the recipient, and must not be singularly used as the basis of any investment decision. Nothing in this document should be construed as investment or financial advice. Each recipient of this document should make such investigations as they deem necessary to arrive at an independent evaluation of an investment in the securities of the companies referred to in this document (including the merits and risks involved), and should consult their own advisors to determine the merits and risks of such an investment.

Reports based on technical and derivative analysis center on studying charts of a stock's price movement, outstanding positions and trading volume, as opposed to focusing on a company's fundamentals and, as such, may not match with a report on a company's fundamentals. Investors are advised to refer the Fundamental and Technical Research Reports available on our website to evaluate the contrary view, if any

The information in this document has been printed on the basis of publicly available information, internal data and other reliable sources believed to be true, but we do not represent that it is accurate or complete and it should not be relied on as such, as this document is for general guidance only. Angel Broking Limited or any of its affiliates/ group companies shall not be in any way responsible for any loss or damage that may arise to any person from any inadvertent error in the information contained in this report. Angel Broking Limited has not independently verified all the information contained within this document. Accordingly, we cannot testify, nor make any representation or warranty, express or implied, to the accuracy, contents or data contained within this document. While Angel Broking Limited endeavors to update on a reasonable basis the information discussed in this material, there may be regulatory, compliance, or other reasons that prevent us from doing so.

This document is being supplied to you solely for your information, and its contents, information or data may not be reproduced, redistributed or passed on, directly or indirectly.

Neither Angel Broking Limited, nor its directors, employees or affiliates shall be liable for any loss or damage that may arise from or in connection with the use of this information.